
PERC MONOCRYSTALLINE



108_{cell}









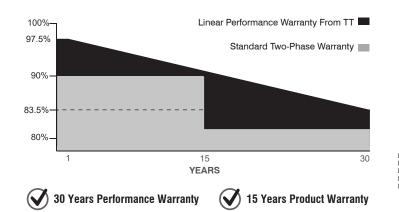


High Conversion Efficieny High panel efficiency to guarantee high power output.



Self-Cleaning and Anti-Reflection Glass Coating glass for self-cleaning

reduces surface dust.





Outstanding Low Irradiation Glass Outstanding panel performance even in weak light conditions.

Easy Installation







IEC 61215, IEC 61730-1, IEC 61730-2 IEC 62804 PID (POTENTIAL INDUCED DEGRADATION) IEC 61701 SALT MIST CORROSION IEC 62716 AMMONIA CORROSION ISO 9001:2015, ISO 14001:2015, ISO 45001:2018





TommaTech GmbH - Garching b. München / GERMANY

DARK SERIES



108PM10

Peak Power (Pmax) Module Efficiency (%) Maximum Power Voltage (Vmp) Maximum Power Current (Imp) Open Circuit Voltage (Voc) Short Circuit Current (Isc) Power Tolerance Maximum System Voltage Operating Temperature Protection Class Maximum Series Fuse Rating

TT395 108PM10	TT400 108PM10	TT405 108PM10	TT410 108PM10
395 Wp	400 Wp	405 Wp	410 Wp
20.23	20.48	20.74	21.00
30.90	31.10	31.30	31.50
12.79	12.86	12.94	13.02
36.90	37.10	37.40	37.60
13.62	13.70	13.77	13.85
	0~+	5W	
	1500\	/ DC	
	-40 ~ -	+85°C	
	Clas	ss II	
	25	A	

MECHANICAL SPECIFICATION

Cell Dimensions (mm) Cells per Module (pcs) Weight (kg) **Panel Dimensions (mm)** Max. Wind/Snow Load (Pa) **Junction Box** Junction Box Cable Length (mm)

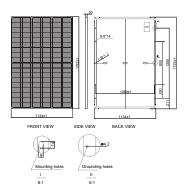
oldoo li
25A
182x91
108 (6x18)
22.0
1722x1134x30
2400/5400
IP68
350-1600

TEMPERATURE CHARACTERISTICS

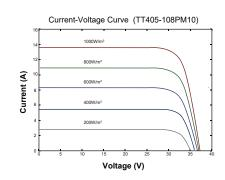
PACKING CONFIGURATION Container 40' GP

Temp. Coeff. of (lsc)	0.050%/°C	Pieces per Pallet	36
Temp. Coeff. of (Voc)	-0.270%/°C	Pieces per Container	936
Temp. Coeff. of (Pmax)	-0.350%/°C	Pallets per Container	26

PHYSICAL CHARACTERISTICS



ELECTRICAL CHARACTERISTICS



transactions will be subject to the contracts. These parameters are for reference only and it is not a part of the contracts. The technical specifications in this document may vary. For more information, reference to the "Installation Manual".

* For roof, facades and installations on similar surfaces, solar panels should be mounted over a fire-resistant covering suitable for this application, with adequate ventilation between the back of the solar panels and the mounting surface. Improper installations are hazardous and may spark a fire. Solar panels must not be mounted on structures and roofs which are made of not fire-resistant materials such as plastic layer, transparent plastic, PVC or similar materials without any fire-protection layer. Usage and installation not in accordance with the guidelines as outlined in the installation manual will terminate the warranty. Please refer to the installation manual and the warranty documents for further details.

* Please note that the color of PERC monocrystalline cells might vary slightly due to their natural structure. Consequently, there might be a color difference between the cells and between the cells and the backsheet.

* TommaTech® GmbH reserves the right to change the specification of products without prior notice

Ver.2308.23

www.tommatech.de